

The Underground Utilities Event | July 13-15, 2021 | Music City Center | Nashville, TN





The Underground Utilities Event | July 13-15, 2021 | Music City Center | Nashville, TN

Drew Muirhead, PE

- Assistant Director Water Services, City of Brentwood, TN
- BS in Civil Engineering, Mississippi State University
- 16 years as a consultant and municipal engineer
- 11 years with the City of Brentwood's Sewer Rehabilitation Program







The Underground Utilities Event | July 13-15, 2021 | Music City Center | Nashville, TN

It ain't easy being me....but it does get easier







The Underground Utilities Event | July 13-15, 2021 | Music City Center | Nashville, TN

Rehabilitation Program Timeline


- 2006 Tennessee Department of Environment and Conservation (TDEC) Agreed Order
- 2007 Corrective Action Plan / Engineering Report (CAP/ER) – Phase 1 & 2
- 2008 Rehabilitation Construction Services
- 2015 CAP/ER Phase 3
- 2019 Post CAP/ER Rehabilitation Program



The Underground Utilities Event | July 13-15, 2021 | Music City Center | Nashville, TN

CAP/ER Phase 1 & 2 Rehab Program

- 2008 2015
- 20% of System Rehabilitated
- 25 miles of CIPP for Clay and Concrete Pipe
- 1200 Manholes Rehab
- 300 Laterals Rehab





The Underground Utilities Event | July 13-15, 2021 | Music City Center | Nashville, TN

2014 Significant Manhole Leak

- 2012 2013
- Repaired Dec. 2013
- 750,000 Gal/Day







The Underground Utilities Event | July 13-15, 2021 | Music City Center | Nashville, TN

CAP/ER Phase 3 Rehab Program

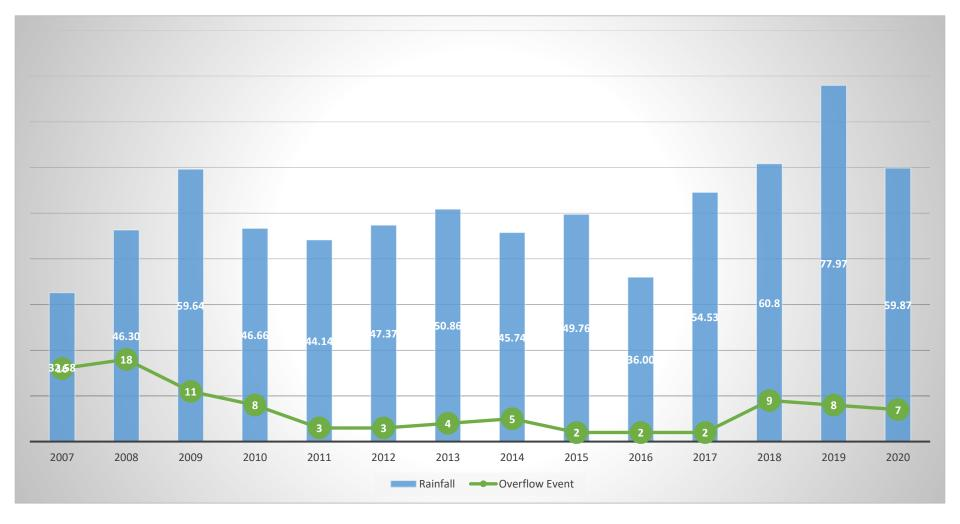
- 2015 2018
- 6 miles of CIPP for Clay and Concrete Pipe
- 400 Manholes Rehab
- 100 Laterals Rehab





The Underground Utilities Event | July 13-15, 2021 | Music City Center | Nashville, TN

Annual Overflow Events and Rainfall





* Rainfall data from BRNT_BRRG

UNDERGROUND CONSTRUCTION TECHNOLOGY

The Underground Utilities Event | July 13-15, 2021 | Music City Center | Nashville, TN

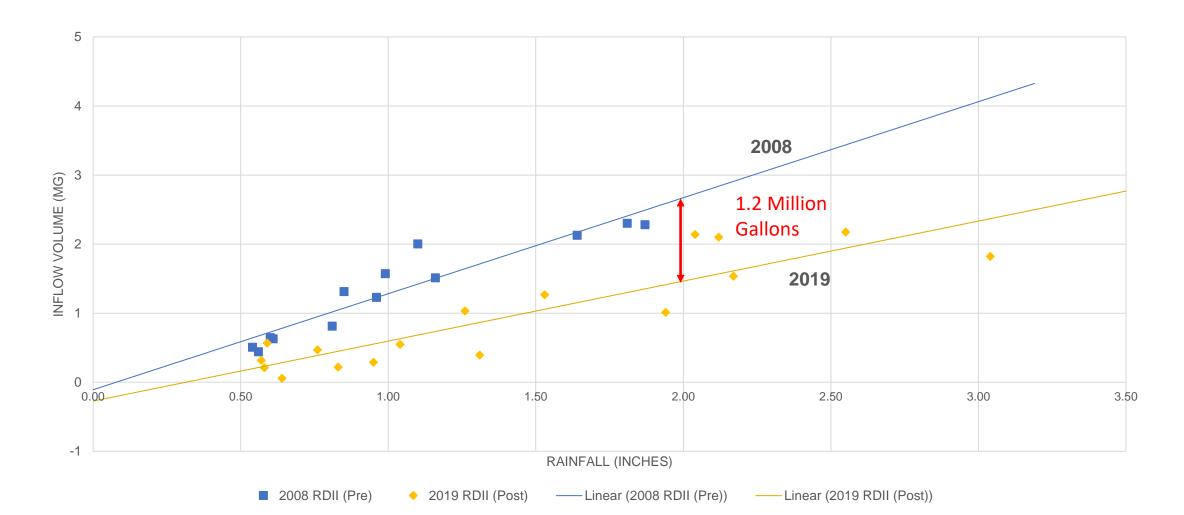
Annual Overflow Events and Rainfall

Year	Total Annual Rainfall (In.)*	Number of Overflow Events (-)	Total Overflow Duration (Hours)
2008	46.7	18	1881
2020	59.9 (+28%)	7 (-61%)	186 (-90%)



The Underground Utilities Event | July 13-15, 2021 | Music City Center | Nashville, TN

Pre & Post Rehab I/I Analysis





The Underground Utilities Event | July 13-15, 2021 | Music City Center | Nashville, TN

City Growth

• City Population 2010 – 37,060

• City Population 2020 – 42,783

• ~ 15% Increase

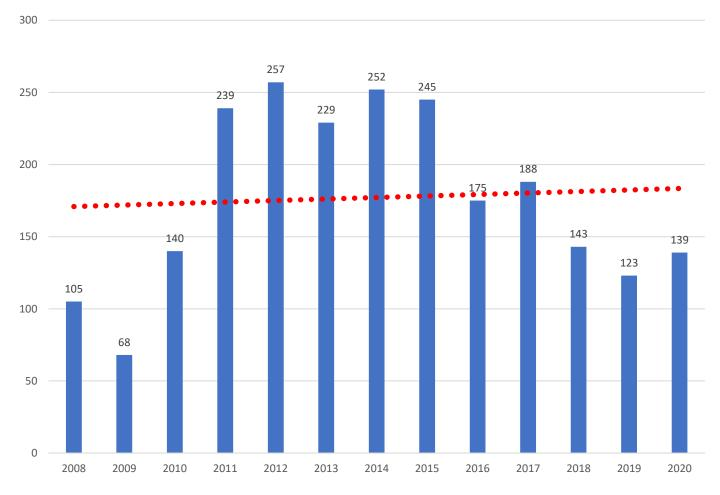




The Underground Utilities Event | July 13-15, 2021 | Music City Center | Nashville, TN

City Housing Permits, 2008 - 2020

New Home Permits

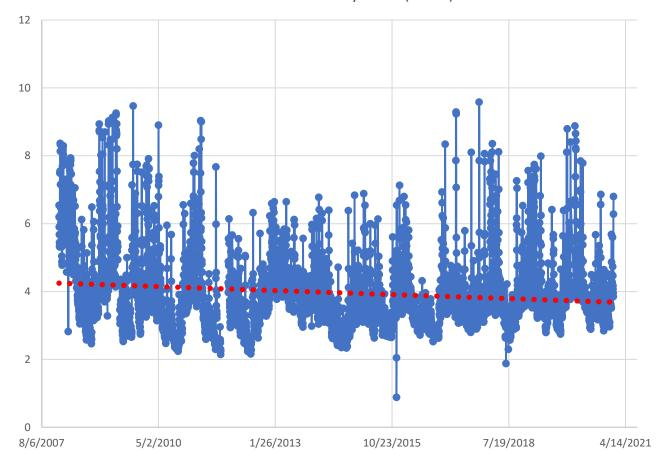




The Underground Utilities Event | July 13-15, 2021 | Music City Center | Nashville, TN

Average Daily Flows, 2008 - 2020

2008 - 2020 Daily Flow (MGD)



The Underground Utilities Event | July 13-15, 2021 | Music City Center | Nashville, TN

Post CAP/ER Rehab Program

- 2019 2027
- 60,000 LF of Gravity Sewer CCTV
- 200 Manhole Inspections
- 60,000 LF for Smoke Testing





The Underground Utilities Event | July 13-15, 2021 | Music City Center | Nashville, TN

Equalization Basin

- Online Dec. 2022
- 4 Million Gallon Storage
- 1 of 2 Tanks
 Designed to
 Prevent Overflows
 for a 2-year/24
 hour Event





The Underground Utilities Event | July 13-15, 2021 | Music City Center | Nashville, TN

Life is Good....Finally in Control.





The Underground Utilities Event | July 13-15, 2021 | Music City Center | Nashville, TN

